- 10 Fault Insertion Channels
- Suitable for Automotive or Avionics Test Applications
- Multiple Channels Can Be Combined To Form More Complex Networks
- · High Density Low Cost Solution
- Simulation of Various Types of Electrical Fault, Enabling Rigorous Fault Testing & Simulation
- · 5A Hot or Cold Switching
- Switch up to 110VDC/100VAC with 150W Max Power
- VISA, IVI & Kernel Drivers Supplied for Windows
- Supported by PXI or LXI Chassis
- 3 Year Warranty

The 40-196 is a 10 Channel 5A Fault Insertion Switch, primarily designed for the simulation of fault conditions in automotive and avionics applications involving the reliability testing of safety critical controllers.

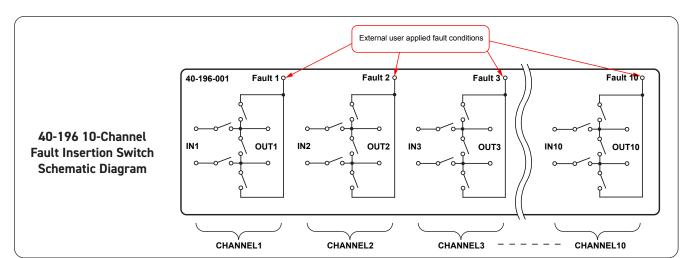
It is designed to be able to insert different fault conditions between the test fixture and the equipment under test:

- · Open-Circuit
- Short-Circuit between signal pairs
- Short-Circuit between signal pairs and user applied signals such as Power or Ground

Shorting relays on each channel enable signals to be subjected to external user applied fault conditions or to be shorted to the adjacent signal in the same channel. Relays in line with the signal allow open circuit conditions to be simulated on either side or both sides of a channel signal pair. The architecture of the 40-196 allows channels to be interconnected so that complex fault insertion systems can be constructed.



Pickering's Range of PXI Fault Insertion Switches							
Model No.	Signal Channels	Fault Buses	Fault Inputs	Max Voltage	Max Current or Bus Type		
40-190B	74, 64 or 32	1 or 2	4 or 8	165V	2A		
40-191A	6	2	2	40V	30A		
40-192	6	2	2	200V	10A		
40-193	7	1 or 2	1 or 2	16V	20A, 1A min		
40-194	7	1 or 2	1 or 2	16V	20A, no min		
40-195	22 or 11 pairs	_	8 or 4	150V	1A		
40-196	10 or 5 pairs	_	10 or 5	110V	5A		
40-197A	34 or 16	4	8	300V	2A		
40-198	20	1 or 2	3 or 6	250V	5A		
40-199	10	1 or 2	2	250V	10A		
40-200	4 or 8 differential	4	8	100V	CAN, FlexRay		
40-201	4 or 8 differential	2	4	100V	Ethernet/AFDX /BroadR-Reach		
40-202	22 or 11 pairs	_	22 or 11	150V	1A		



Relay Type

The 40-196 is fitted with high quality electro-mechanical power relays. A spare relay is built onto the circuit board to allow easy maintenance with minimum downtime.

Switching Specification

Gold clad silver alloy		
5A		
110VDC/100VAC*		
5A		
110VDC/100VAC*		
150W/500VA		
10mA, 5VDC		
<100mΩ		
>10 ⁹ Ω		
10ms typical		
>2x10 ⁷		
>5x10 ⁴ (5A 250VAC, 5A 30VDC) >1x10 ⁵ (3A 250VAC, 3A 30VDC)		

^{*} For full voltage rating, signal sources to be switched must be fully isolated from mains supply and safety earth.

† For variation of maximum hot switching capacity of voltage with current refer to plot.

Power Requirements

+3.3V	+5V	+12V	-12V
0	typically 650mA	0	0

Mechanical Characteristics

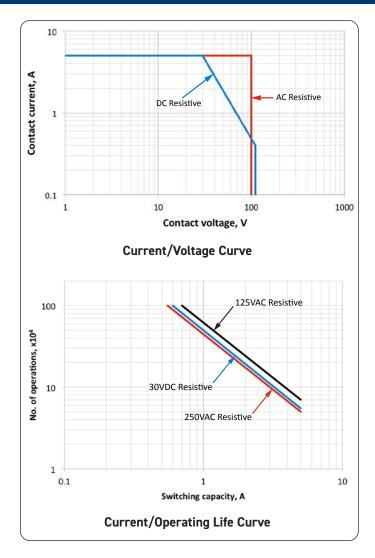
Single slot 3U PXI (CompactPCI card).

3D models for all versions in a variety of popular file formats are available on request.

Connectors

PXI bus via 32-bit P1/J1 backplane connector.

Signals via front panel 50-pin male D-Type connector, for pin outs please refer to the operating manual.



Operating/Storage Conditions

Operating Conditions

Operating Temperature: 0°C to +55°C

Humidity: Up to 90% non-condensing

Altitude: 5000m Storage and Transport Conditions

Storage Temperature: -20°C to +75°C

Humidity: Up to 90% non-condensing

Altitude: 15000m

PXI & CompactPCI Compliance

The module is compliant with the PXI Specification 2.2. Local Bus, Trigger Bus and Star Trigger are not implemented.

Uses a 33MHz 32-bit backplane interface.

Safety & CE Compliance

All modules are fully CE compliant and meet applicable EU directives: Low-voltage safety EN61010-1:2010, EMC Immunity EN61326-1:2013, Emissions EN55011:2009+A1:2010.

Product Order Codes

10-Channel, 5A Fault Insertion Switch 40-196-001 5-Channel, 5A Fault Insertion Switch 40-196-101

Product Customization

Pickering PXI modules are designed and manufactured on our own flexible manufacturing lines, giving complete product control and enabling simple customization to meet very specific requirements.

Customization can include:

- · Alternative relay types
- Mixture of relay types
- · Alternative number of relays
- · Different performance specifications

All customized products are given a unique part number, fully documented and may be ordered at any time in the future. Please contact your local sales office to discuss.

Support Products

Spare Relay Kits

Kits of replacement relays are available for the majority of Pickering's PXI switching products, simplifying servicing and reducing down-time.

Product Relay Kit

40-196-001 91-100-020 (Relay Kit 20) 40-196-101 91-100-020 (Relay Kit 20)

For further assistance, please contact your local Pickering sales office.

Mating Connectors & Cabling

For connection accessories for the 40-196 series please refer to the 90-005D 50-pin D-Type Connector Accessories data sheet where a complete list and documentation can be found for accessories, or refer to the Connection Solutions catalog.

Chassis Compatibility

This PXI module must be used in a suitable chassis. It is compatible with the following chassis types:

- · All chassis conforming to the 3U PXI and 3U Compact PCI (cPCI) specification
- · Legacy and Hybrid Peripheral slots in a 3U PXI Express (PXIe) chassis
- Pickering Interfaces LXI or LXI/USB Modular Chassis

Chassis Selection Guide

Standard PXI or hybrid PXIe Chassis from any Vendor:

- · Mix our 1000+ PXI switching & simulation modules with any vendor's PXI instrumentation
- Embedded or remote Windows PC control
- Real-time Operating System Support
- · High data bandwidths, especially with PXI Express
- · Integrated module timing and synchronization

Pickering LXI or LXI/USB Modular Chassis—only accept our 1000+ PXI Switching & Simulation Modules:

- Ethernet or USB control enables remote operation
- · Low-cost control from practically any controller
- LXI provides manual control via Web browsers
- · Driverless software support
- · Power sequencing immunity

Connectivity Solutions

- · Ethernet provides chassis/controller voltage isolation
- · Independence from Windows operating system

products. We offer everything from simple mating connectors to complex cables assemblies and terminal blocks. All assemblies are manufactured by Pickering and are guaranteed to mechanically and electrically mate to our modules.

We provide a full range of supporting cable and connector solutions for all our switching products—20 connector families with 1200+





RF Cable Assemblies



Connector Blocks





We also offer customized cabling and have a free online Cable Design Tool that can be used to create custom cable solutions for many applications.

Visit: pickeringtest.com/cdt to start your design.

Mass Interconnect

We recommend the use of a mass interconnect solution when an Interchangeable Test Adapter (ITA) is required for a PXI or LXI based test system. Our modules are fully supported by both Virginia Panel and MacPanel.

Pickering Reed Relays

We are the only switch provider with in-house reed relay manufacturing capability via our sister company, Pickering Electronics. These instrument grade reed relays feature **SoftCenter**® technology, ensuring long service life and repeatable contact performance.

To learn more, please go to: pickeringrelay.com









Programming

Pickering provide kernel, IVI and VISA (NI & Keysight) drivers which are compatible with all Microsoft supported versions of Windows and popular older versions. For a list of all supporting operating systems, please see: pickeringtest.com/os

The VISA driver is also compatible with Real-Time Operating Systems such as LabVIEW RT. For other RTOS support contact Pickering. These drivers may be used with a variety of programming environments and applications including:

- · Pickering Interfaces Switch Path Manager
- National Instruments products (LabVIEW, LabWindows/CVI, Switch Executive, MAX, TestStand, VeriStand, etc.)
- Microsoft Visual Studio products (Visual Basic, Visual C+)
- · Keysight VEE and OpenTAP
- Mathworks Matlab
- Marvin ATEasy
- MTQ Testsolutions Tecap Test & Measurement Suite

Drivers for popular Linux distributions are available, other environments are also supported, please contact Pickering with specific enquiries. We provide Soft Front Panels (SFPs) for our products for familiarity and manual control, as well as comprehensive documentation and example programs to help you develop test routines with ease.

To learn more about software drivers and development environments, please go to:

pickeringtest.com/software

Signal Routing Software

Our signal routing software, Switch Path Manager, automatically selects and energizes switch paths through Pickering switching systems. Signal routing is performed by simply defining test system endpoints to be connected together, greatly accelerating Test System software development. To learn more, please go to: pickeringtest.com/spm



Diagnostic Relay Test Tools

eBIRST Switching System Test Tools are designed specifically for our PXI, PCI or LXI products, these tools simplify switching system fault-finding by quickly testing the system and graphically identifying the faulty relay.

To learn more, please go to: pickeringtest.com/ebirst

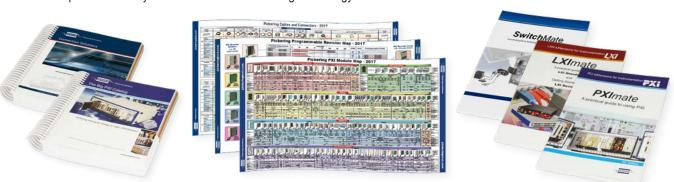
The state of the s

Three Year Warranty & Guaranteed Long-Term Support

All standard products manufactured by Pickering Interfaces are warranted against defective materials and workmanship for a period of three years from the date of delivery to the original purchaser. Extended warranty and service agreements are available for all our modules and systems with various levels to suit your requirements. Although we offer a 3-year warranty as standard, we also include guaranteed long-term support—with a history of supporting our products for typically 15-20 years. To learn more, please go to: pickeringtest.com/support

Available Product Resources

We have a large library of product resources including success stories, product and support videos, articles, as well as complete product catalogs and product reference maps to assist when looking for the switching, simulation and cable and connector solutions you need. We have also published handy reference books on Switching Technology and for the PXI and LXI standards.



To view, download or request any of our product resources, please visit: pickeringtest.com/resources